## **Stark County's Influenza Weekly Report**

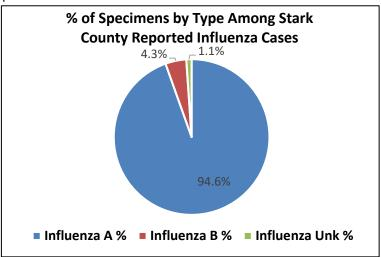
Week 9 (2/27/2022 - 3/2/2022)

# Public Health

#### **During Week 9:**

- Stark County had four influenza-associated hospitalizations.
- Nationally, two influenza-associated pediatric deaths were reported.
- During Week 9, the following specimens were collected nationally from public health laboratories:

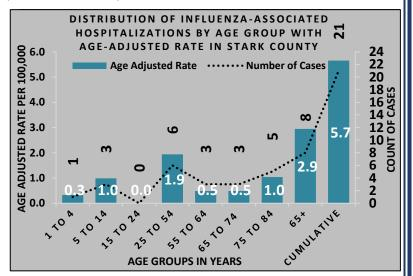
Type/Subtype		Week 9	% Week 9		
Influenza A		319	99.4%		
	(H1N1)pdm09	0	0.0%		
	H3N2	153	100.0%		
	H3N2v	0	0.0%		
	The remainder were not subtyped				
Influenza B		2	0.6%		
	Yamagata	0	0.0%		
	Victoria	0	0.0%		
	The remainder were not subtyped				



#### So Far this Year:

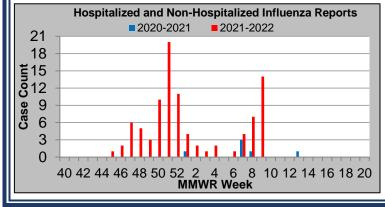
- There have been 17 influenza-associated hospitalizations in Stark County during this influenza season.
  - Hospitalizations range from 3 to 84 years old with the median age being 57 years old.
- The national cumulative rate of influenza-associated hospitalizations is 5.5 per 100,000.
- Nationally, 10 influenza-associated pediatric deaths have been reported so far this year.
- Up to Week 9, the following specimens were collected nationally from public health laboratories:

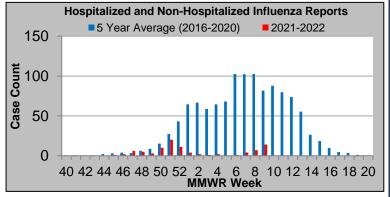
Type/Subtype		YTD	% YTD	
Influenza A		13901	99.3%	
	(H1N1)pdm09	5	<0.1%	
	H3N2	9278	99.9%	
	H3N2v	1	<0.1%	
	The remainder were not subtyped			
Influenza B		102	0.7%	
	Yamagata	1	2.9%	
	Victoria	33	97.1%	
	The remainder were not subtyped			



### <u>Graph 1A and 1B:</u> Hospitalized and Non-Hospitalized Influenza Cases Reported to the Local Health Department.

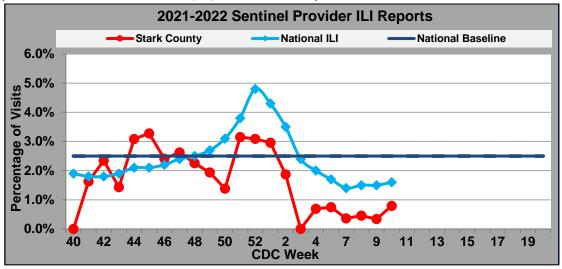
There were 14 cases of hospitalized and non-hospitalized influenza reported for Week 9 in Stark County. Last year, there was one case reported during this week. Stark County has reported 93 cases so far this year compared to the five cases reported by this time last year.





#### **Graph 2:** Sentinel Provider Reported Influenza Like Illness (ILI) in Stark County.

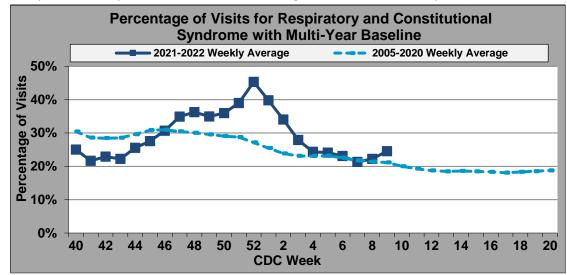
During Week 9, Stark
 County Sentinel Providers
 reported that 0.79% of
 office visits were due to ILI.
 The national reports show
 that 1.6% of outpatient
 visits are due to ILI, which
 is below the 2.5% baseline.



#### **Graph 3:** Emergency Department Visits for Respiratory and Constitutional Syndromes.

(Source: Health Monitoring Systems, EpiCenter, Hospital and Stat Care Patient Registration Surveillance System)

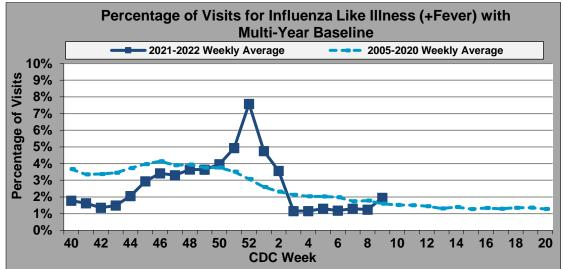
◆ ED and Stat Care visits for respiratory and constitutional syndrome were reported at 22.23% of ED visits, which was above the multi-year baseline average during Week 9.



#### Graph 4: Emergency Department (ED) Visits for Influenza Like Illness (+Fever).

(Source: Health Monitoring Systems, EpiCenter, Hospital and Stat Care Patient Registration Surveillance System)

 ED and Stat Care visits for ILI + Fever were reported at 1.95% of ED visits, which was above the multi-year baseline average during Week 9.

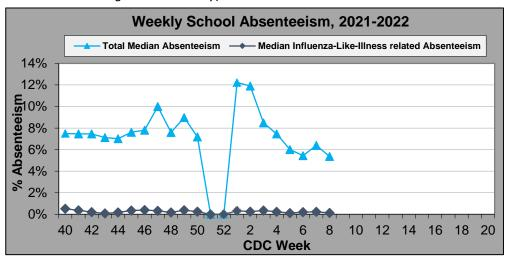


- All data presented in this weekly report are preliminary and may change as additional information is received.
- Multiyear averages included in this weekly report do not include the 2009/2010 H1N1 season.
- If you have any questions please contact Chelsea Sadinski 330.489.9914 or sadinskic@starkhealth.org or Amanda Archer at 330.438.4646 or aarcher@cantonhealth.org

#### Graph 5: Stark County School Absenteeism.

(Source: Voluntary reporting by multiple school districts throughout the county)

During Week 9, Stark
 County schools reported
 a total median absenteeism
 of 7.19% Absenteeism due
 to influenza-like-illness was
 reported at 0.25% of all
 absences.



#### <u>Map:</u> ILI Activity Level Indicator Determined by Data Reported to ILINet.

(Data collected in ILINet may disproportionally represent certain populations within a jurisdiction or CBSA, and therefore, may not accurately depict the full picture of influenza activity for the entire jurisdiction or CBSA.

Differences in the data presented here by CDC and independently by some health departments likely represent differing levels of data completeness with data presented by the health department likely being the more complete.)

# A Weekly Influenza Surveillance Report Prepared by the Influenza Division Influenza-Like Illness (ILI) Activity Level Indicator Determined by Data Reported to ILINet

This system monitors visits for ILI (fever and cough or sore throat), not laboratory confirmed influenza and may capture patient visits due to other respiratory pathogens that cause similar symptoms.

2021-2022 Influenza Season Week 9 ending March 5, 2022

ILI Activity Level

Very High

High

Moderate

FLUVIEW

INCREASED

Insufficient Data

For 2021-2022, the influenza report will include the visual representation of ILI activity as a replacement for the visual of geographic spread of influenza as assessed by State and Territorial Epidemiologists. This is due to the CDC suspending the system used for this reporting. Data collected in ILINet are used to produce a measure of ILI activity by state/jurisdiction and Core Based Statistical Areas (CBSA).

#### Geographic Spread of Influenza as Assessed by State and Territorial Epidemiologists

Due to the impact of COVID-19 on ILI surveillance, and the fact that the state and territorial epidemiologists report relies heavily on ILI activity, reporting for this system will be suspended for the 2021-2022 influenza season. Data from previous seasons is available on FluView Interactive.





Canton City Public Health cantonhealth.org



Health Department
Massillon City
Health Department
massillonohio.com/health



Stark County Health Department starkhealth.org

- All data presented in this weekly report are preliminary and may change as additional information is received.
- Multiyear averages included in this weekly report do not include the 2009/2010 H1N1 season.
- If you have any questions please contact Chelsea Sadinski 330.489.9914 or sadinskic@starkhealth.org or Amanda Archer at 330.438.4646 or aarcher@cantonhealth.ora